

# **BPU Program Updates: Progress to Goals (PTG) Report as of December – FY24**

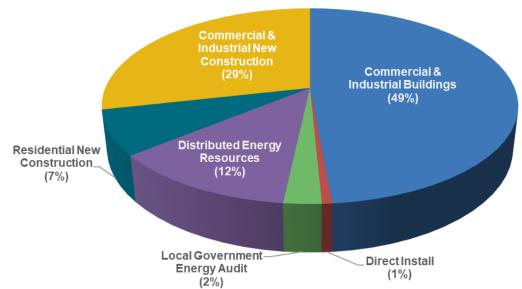


**Note:** The results presented here are preliminary and are subject to change.

## Budget Break-down by Program

## **FY24 TRC Managed Programs**

Incentive Budget: \$148,502,129





## **Energy Efficiency Programs FY24**

#### NJCEP/TRC Managed

#### Closed

- Residential Products & HVAC
- Residential Existing Homes
- Direct Install

#### **Closing Out**

- C&I Buildings (existing buildings)
- SmartStart Retrofit
- Pay for Performance Existing Buildings
- School & Small Business Stimulus Program (federally funded)

#### NJCEP/TRC Managed

#### Open

New Construction

Was: Residential New Construction, SmartStart New Construction, Pay for Performance New Construction, Customer Tailored Energy Efficiency Pilot New Construction

- Large Energy Users
- Local Government Energy Audit
- Distributed Energy Resources



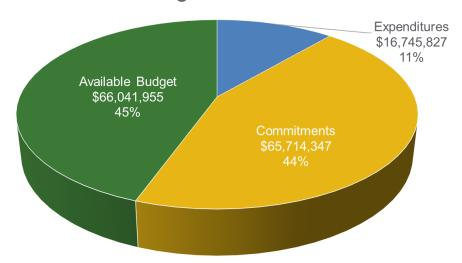
**BPU/Utility Managed** 

Comfort Partners

## Progress Towards Goals – TRC Managed Programs

## **FY24 TRC Managed Programs**

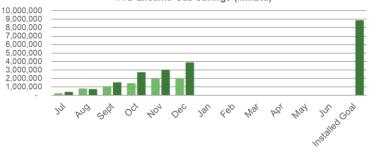
Incentive Budget: \$148,502,129



## FY24 Overall Progress Towards TRC Managed Program Goals YTD Lifetime Electric Savings (MWh)



## FY24 Overall Progress Towards TRC Managed Program Goals YTD Lifetime Gas Savings (MMBtu)



■ YTD Goal (MMBtu)

■ YTD Lifetime Savings (MMBtu)



## Local Government Energy Audit (LGEA)

## FY24 Incentive Budget: \$3,667,636



#### **Program Highlights**

Received: 19 applications this month 178 YTD

Approved: 17 applications this month 262 YTD

Audited approximately 1,640,760 square feet

Held 1 Exit Meeting for 1 site (including additional scopes)

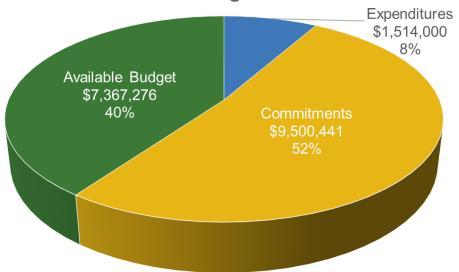
Delivered Final Audit reports on 77 sites (3 entities)



## Distributed Energy Resources

#### **CHP and Fuel Cells**

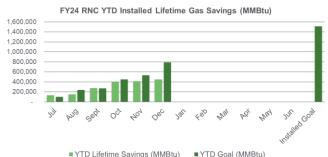
FY24 Incentive Budget: \$18,381,717



#### **Program Highlights**

1 YTD Received: 1 application this month Approved: 0 applications this month 5 YTD 0 installations this month 1 YTD Completed:

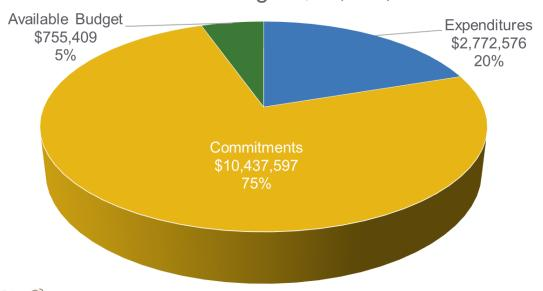




## **New Construction Programs**

#### **Residential New Construction**

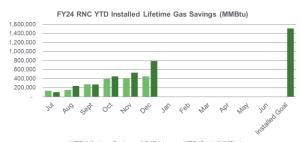
FY24 Incentive Budget: \$14,965,582



#### **Program Highlights**

•	Site Registrations Received/Enrolled:	319
•	Site Registrations Approved:	311
•	Incentive Applications Received:	281
•	Incentive Applications Approved:	210
•	Projects Cancelled:	21

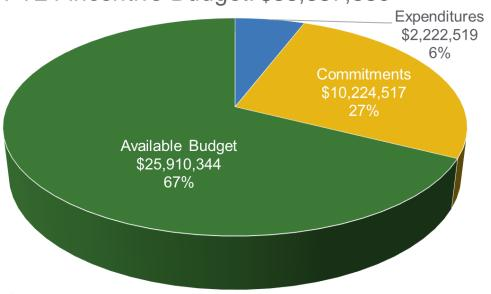




## New Construction Programs (cont.)

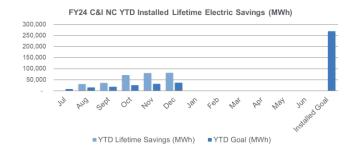
#### **C&I New Construction: P4P NC & C&I NC**

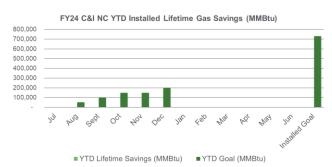
FY24 Incentive Budget: \$38,357,380



#### **Program Highlights**

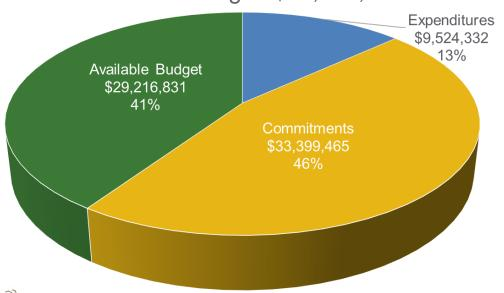
Received: 8 enrollments this month 48 YTD
 Approved: 8 projects this month 47 YTD
 Paid: 3 applications this month 29 YTD



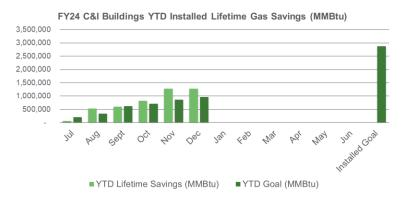


## Commercial & Industrial Buildings Programs

## **C&I Buildings:** Retrofit, CTEEP, P4P EB, LEUP FY24 Incentive Budget: \$72,140,627









## C&I Buildings – Program Highlights

## **Large Energy User Program**

Paid: 1 application this month
 6 YTD

Retrofit (Close-Out Program: transitioning to Utilities)

Paid: 0 applications this month
 7 YTD

#### Pay for Performance Existing Buildings (Close-Out Program: transitioning to Utilities)

Approved: 4 Energy Reduction Plans 14 YTD
Completed: 4 projects this month 14 YTD

#### Customer Tailored Energy Efficiency Pilot (Close-Out Program: transitioning to Utilities)

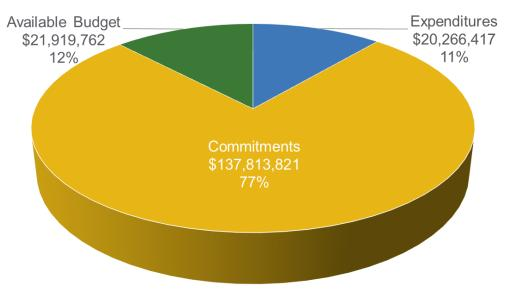
Paid: 1 application this month
 Held: 0 scoping session meetings with customers this month
 12 YTD
 O YTD



## School & Small Business Stimulus Program

(Close-out Program: Closed)

## FY24 Incentive Budget: \$180,000,000



#### **Program Highlights**

• Completed: 8 installations this month 62 YTD

#### Notes:

This program is a multi-year continuing grant and not based on a fiscal year.

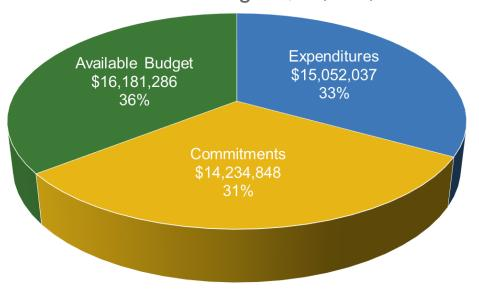
This program is closed to new applications as of March 27, 2023.



## **Comfort Partners**

**BPU/Utility Managed** 

## FY24 Incentive Budget: \$45,468,171



#### **Program Highlights**

• Completed: 296 projects this month 2,230 YTD





