

# **BPU Program Updates: Progress to Goals (PTG) Report as of January – FY24**

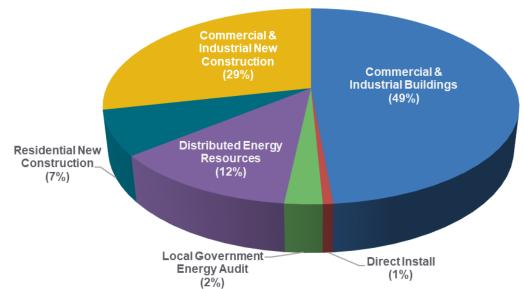


**Note:** The results presented here are preliminary and are subject to change.

## Budget Break-down by Program

## **FY24 TRC Managed Programs**

Incentive Budget: \$148,502,129





## **Energy Efficiency Programs FY24**

#### **NJCEP/TRC Managed**

#### Closed

- Residential Products & HVAC
- Residential Existing Homes
- Direct Install

#### **Closing Out**

- C&I Buildings (existing buildings)
- SmartStart Retrofit
- Pay for Performance Existing Buildings
- School & Small Business Stimulus Program (federally funded)

#### **NJCEP/TRC Managed**

#### **Open**

New Construction

Was: Residential New Construction, SmartStart New Construction, Pay for Performance New Construction, Customer Tailored Energy Efficiency Pilot New Construction

- Large Energy Users
- Local Government Energy Audit
- Distributed Energy Resources



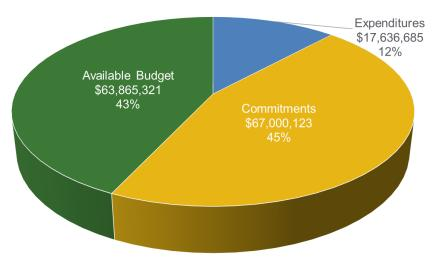
**BPU/Utility Managed** 

**Comfort Partners** 

## Progress Towards Goals – TRC Managed Programs

## **FY24 TRC Managed Programs**

Incentive Budget: \$148,502,129

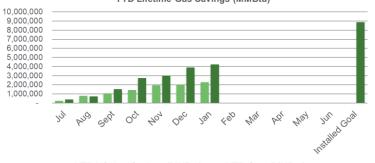




## FY24 Overall Progress Towards TRC Managed Program Goals YTD Lifetime Electric Savings (MWh)







## Local Government Energy Audit (LGEA)

### FY24 Incentive Budget: \$3,667,636



#### **Program Highlights**

Received: 22 applications this month 200 YTD

Approved: 64 applications this month 326 YTD

Audited approximately 1,261,145 square feet

• Held 5 Exit Meetings for 9 sites (including additional scopes)

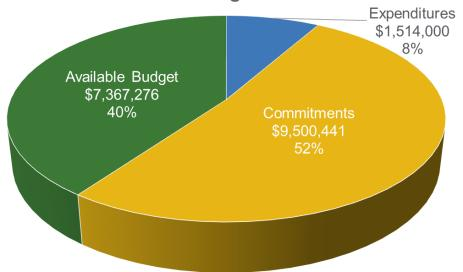
Delivered Final Audit reports on 8 sites (4 entities)



## Distributed Energy Resources

#### **CHP and Fuel Cells**

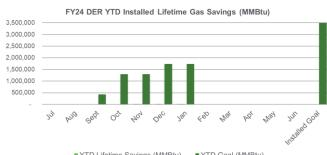
FY24 Incentive Budget: \$18,381,717



#### **Program Highlights**

Received: 0 applications this month 1 YTD
Approved: 0 applications this month 5 YTD
Completed: 0 installations this month 1 YTD





■ YTD Lifetime Savings (MMBtu)

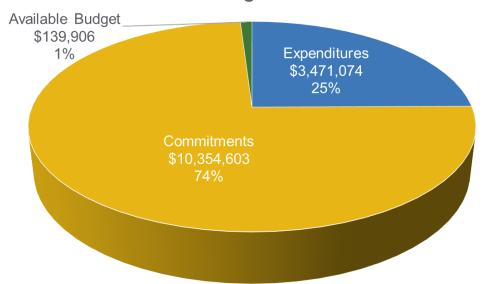
■ YTD Goal (MMBtu)



## New Construction Programs

#### **Residential New Construction**

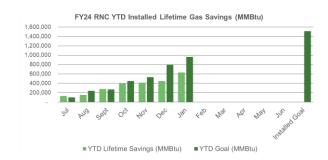
FY24 Incentive Budget: \$14,965,582



#### **Program Highlights**

•	Site Registrations Received/Enrolled:	323
•	Site Registrations Approved:	319
•	Incentive Applications Received:	679
•	Incentive Applications Approved:	404
•	Projects Cancelled:	57



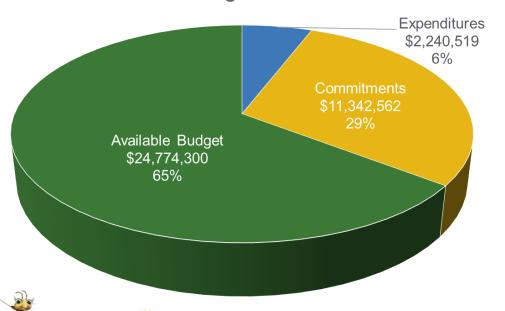




## New Construction Programs (cont.)

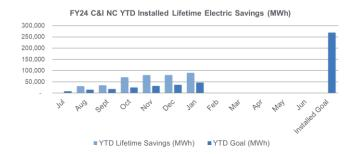
#### **C&I New Construction: P4P NC & C&I NC**

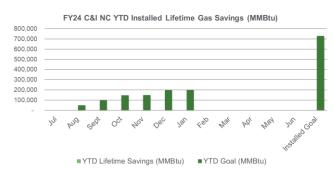
FY24 Incentive Budget: \$38,357,380



#### **Program Highlights**

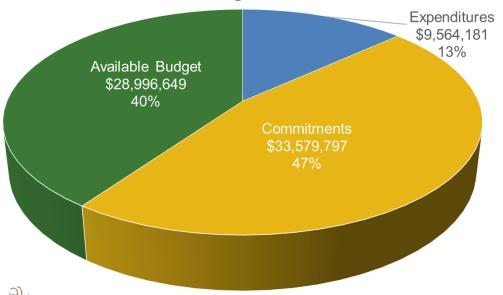
Received: 5 enrollments this month 53 YTD
 Approved: 7 projects this month 54 YTD
 Paid: 2 applications this month 31 YTD

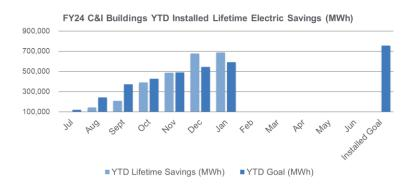


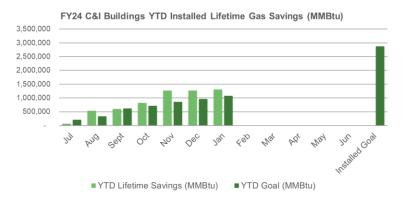


## Commercial & Industrial Buildings Programs

**C&I Buildings:** Retrofit, CTEEP, P4P EB, LEUP FY24 Incentive Budget: \$72,140,627









## C&I Buildings – Program Highlights

#### **Large Energy User Program**

Paid: 0 applications this month
 6 YTD

#### Retrofit (Close-Out Program: transitioning to Utilities)

Paid: 0 applications this month
 7 YTD

#### Pay for Performance Existing Buildings (Close-Out Program: transitioning to Utilities)

Approved: 0 Energy Reduction Plans 14 YTD
Completed: 0 projects this month 14 YTD

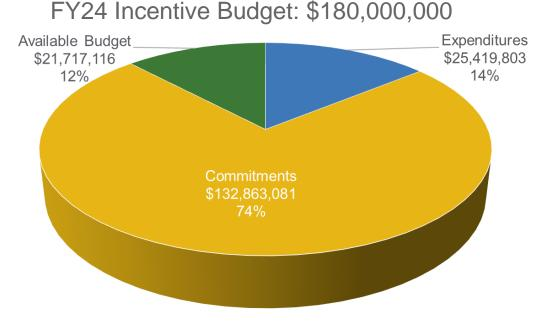
#### Customer Tailored Energy Efficiency Pilot (Close-Out Program: transitioning to Utilities)

Paid: 0 applications this month
 Held: 0 scoping session meetings with customers this month
 12 YTD
 O YTD

Note: CTEEP – all projects in the pipeline prior to transition have been completed.



## School & Small Business Stimulus Program (Closed)



#### **Program Highlights**

Completed: 11 installations this month 73 YTD

#### Notes:

This program is a multi-year continuing grant and not based on a fiscal year.

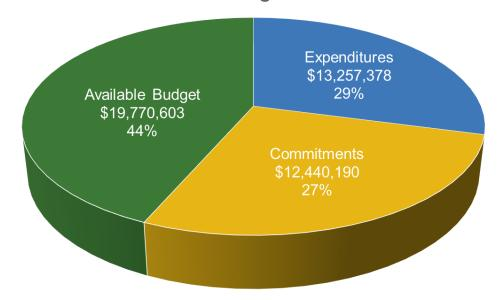
This program is closed to new applications as of March 27, 2023.



#### **Comfort Partners**

**BPU/Utility Managed** 

## FY24 Incentive Budget: \$45,468,171



#### **Program Highlights**

Completed: 805 projects this month 3,035 YTD

